3664 PASO DOBLE

(SENIOR SILVER DANCE TEST)

Music - Paso Doble 2/4

Tempo - 56 measures of 2 beats per minute

- 112 beats per minute

Pattern - Optional

Duration - The time required to skate 3 sequences is 51 sec.

The Paso Doble is a dramatic and powerful Spanish dance requiring good body control and precise footwork. It can be expressed in terms of its origins from the music of bull fighting or in Flamenco style.

Steps 1 to 15 are skated in outside hold with the woman to the man's right. The dance starts with a progressive sequence followed by two chassé sequences. Steps 8 and 9 are most unusual slip steps, (sometimes called "slide steps") for both the woman (skating backward) and the man (skating forward). They are skated on the flat with both blades on the ice and with the free foot sliding closely past the skating foot to full extension. There are two optional ways to perform these steps: one option is to skate with the knee(s) of the weight bearing leg(s) bent as they slide across the ice, and the other option is to skate with the knee(s) of both of the weight bearing legs straight

On *step 10* the free foot must be lifted distinctly from the ice. The following change of edge on *step 11* should be boldly skated to produce a pronounced outward bulge of the pattern. The man crosses in front on *step 12*, then skates a progressive sequence leading into a cross behind open mohawk. The woman skates a series of cross steps to coordinate with his. After the man's mohawk the partners assume closed hold.

Step 17 is the first 2 beat edge of the dance. The man extends his free leg in front and the woman extends her free leg behind. The man then skates a backward edge, a front cross step, then a 2 beat back edge before stepping forward into open hold for chassé and progressive sequences. Meanwhile his partner skates a cross behind chassé followed by two chassés and a progressive sequence. The first of her two chassés is skated while the man pauses 2 beats on step 20. Steps 21 to 24 are performed together. Care must be taken to ensure that the partners remain in closed hold to the end of step 20.

Probably the most difficult portion of the dance is the cross rolling movement on *step 26 to 28*. The deeper these outside edges are the better, which necessitates very supple knee action owing to the fast tempo of the dance. On the last cross roll the free legs are swung to the front and both partners remain on the right forward outside edge. Then only as they bring their free legs back to the heel, (for the man to prepare to push, and the woman to execute a quick open swing mohawk on the "and" between counts 4 and 1), they change to a very short RFI edge. This places her in outside hold again for the restart of the dance.

The overall pattern of the Paso Doble is approximately elliptical, distorted here and there by outward bulges. The opening progressive is on a curve but the next few steps are rather straight. The change of edge produces an outward bulge followed by *steps 12* to *25* that form a curve. The cross rolls cause a deviation in the pattern and there is a final bulge before the restart of the dance.

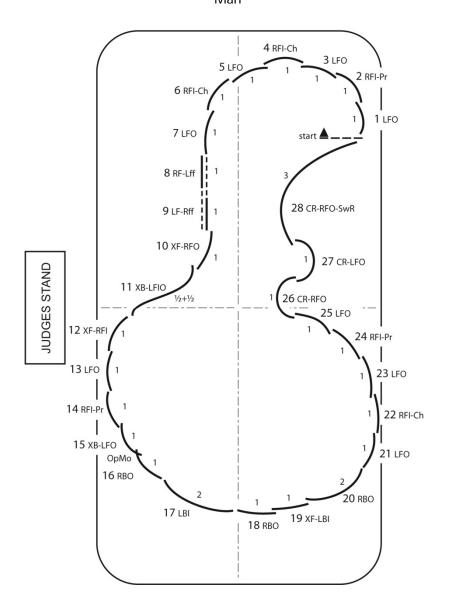
Inventors - Reginald J. Wilkie and Daphne B. Wallis First Performance - London, Westminster Ice Rink, 1938

3664 PASO DOBLE

Hold	Ste p	Man's Step	Number of Beats of Music			Woman's Step
Outside	No .	LFO		1		RBO
Outside	2	RFI-Pr		1		LBI-Pr
	3	LFO		1		RBO
	4	RFI-Ch		1		LBI-Ch
	5	LFO		1		RBO
	6	RFI-Ch		1		LBI-Ch
				1		
	7	LFO		1		RBO
	8	RF-Lff Slip Step		I		LB-Rff Slip Step
	9	LF-Rff Slip Step		1		RB-Lff Slip Step
	10	XF-RFO		1		XB-LBO
	11	XB-LFIO		1/2 +		XF-RBIO
				1/2		
	12	XF-RFI		1		XB-LBI
	13	LFO		1		RBO
	14	RFI-Pr		1		XB-LBI
	15	XB-LFO		1		RBO
		OpMo				
Closed	16	RBO		1		XF-LBI
	17	LBI		2		RFI
Outside	18	RBO		1		LFO
	19	XF-LBI		1		XB-RFI
	20a	RBO	2		1	LFO
Changing	20b				1	RFI-Ch
Open	21	LFO		1		LFO
	22	RFI-Ch		1		RFI-Ch
	23	LFO		1		LFO
	24	RFI-Pr		1		RFI-Pr
	25	LFO		1		LFO
	26	CR-RFO		1		CR-RFO
	27	CR-LFO		1		CR-LFO
	28	CR-RFO-	3		3	CR-RFO-SwR
		SwR			"an	RFI OpMo to LBI
					ď″	(between counts 4
						& 1)

3664 PASO DOBLE

International Dance - Optional Pattern Man



Music

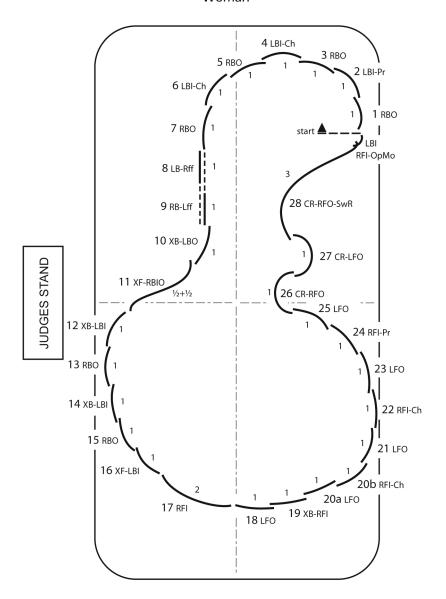
- Paso Doble 2/4

Tempo

- 56 measures of 2 beats per minute
- 112 beats per minute

3664 PASO DOBLE

International Dance - Optional Pattern Woman



Music Tempo

- Paso Doble 2/4
- 56 measures of 2 beats per minute
- 112 beats per minute

(SENIOR SILVER DANCE TEST)

Music - Waltz 3/4

Tempo - 58 measures of 3 beats per minute

- 174 beats per minute

Pattern - Set

Duration - The time required to skate 2 sequences is 1:10 min.

The character and rhythm of this dance are similar to that of the Viennese Waltz.

The dance starts in closed hold with three chassé sequences for both partners. The third step of each chassé sequence must finish on a strong outside edge. After the third chassé, both partners skate a 6 beat change of edge on *step 9*. The movement of the free leg during the second 3 beats of *step 9* may be interpreted as the skaters desire. Both partners skate a 6 beat swing roll on *step 10*. Continuing in closed hold during *steps 11* to *15*, the man skates three 3-turns while the woman skates two. During this sequence, freedom of movement and interpretation is left to the discretion of the partners, except that they must remain in closed hold. Care should be taken that these three turns are not whipped. After the man's final three turn on *step 15* he skates a back progressive while the woman prepares for her outside closed mohawk (*steps 16a & 16b*). Both partners hold *step 17* for 6 beats, accenting count 4 with a lift of the free leg.

Step 18 is skated in open hold. The man holds step 19 for 3 beats while the woman skates an open mohawk. The partners then resume closed hold for the swing roll on step 20. The woman then turns into open hold and while the man does a chassé, she skates another open mohawk. The partners resume closed hold for another swing roll on step 23. The "chassé/mohawk" sequence is reversed once more during steps 24 and 25. During the above three mohawks the woman may place the heel of the free foot to the inside, or at the heel, of the skating foot before the turn.

During *step 26*, the man releases his left hand and places it across his back. The woman then clasps his left hand with her right hand. The man releases his right hand so that, on *step 28*, he can turn his three behind the woman. During *steps 26* to *28* the man may bring his right arm forward or place it by his side.

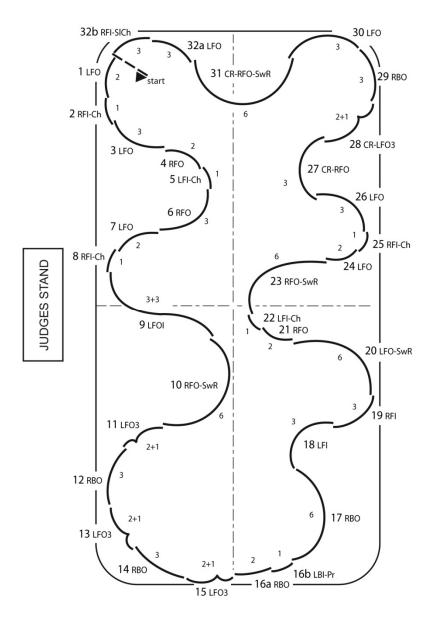
Steps 27, 28 and 31 are commenced by the man as cross rolls and steps 27 and 31 as cross rolls by the woman. Step 29b for the woman is a cross behind chassé after which she must be careful to step beside, not step ahead. On completion of step 29, the partners assume Kilian hold that is retained until step 32. On step 32 the man skates a slide chassé while the woman turns a swing three turn, with a backward lift of the free leg in time with the music, into closed hold to restart the dance.

Inventors - Courtney J. L. Jones and Peri V. Horne

First Performance - London, Queens Ice Rink, 1963

Hold	Step No.	Man's Step	Nun	Number of Beats of Music			Woman's Step	
Closed	1	LFO		2		RBO		
	2	RFI-Ch		1		LBI-Ch		
	3	LFO		3		RBO		
	4	RFO		2		LBO		
	5	LFI-Ch		1		RBI-Ch		
	6	RFO		3		LBO		
	7	LFO		2		RBO		
	8	RFI-Ch		1		LBI-Ch		
	9	LFOI		3+3		RBOI		
	10	RFO-SwR		6		LBO-SwR		
	11	LFO3	2+1		3	RBO		
	12	RBO	3		2+1	LFO3		
	13	LFO3	2+1		3	RBO		
	14	RBO	3		2+1	LFO3		
	15	LFO3	2+1		3	RBO		
	16a	RBO	2		3	LFO		
	16b	LBI-Pr	1				CIMo	
Open	17	RBO		6		RBO		
	18	LFI		3		LFI		
	19a	RFI	3	_	2	RFI		
							ОрМо	
Closed	19b	-			1	LBI	<u> </u>	
	20	LFO-SwR		6		RBO-SwR		
	21	RFO		2		LFI		
							ОрМо	
	22	LFI-Ch		1		RBI	· ·	
	23	RFO-SwR		6		LBO-SwR		
	24	LFO		2		RFI		
							OpMo	
	25	RFI-Ch		1		LBI		
Changing (see text)	26	LFO		3		RBO		
,	27	CR-RFO		3		CR-LBO		
	28	CR-LFO3	2+1		3	RFO		
	29a	RBO	3	1	2	LFO		
	29b	1			1	Xb-RFI-Ch		
Kilian	30	LFO		3		LFO		
	31	CR-RFO-SwR		6		CR-RFO-Sw	/R	
	32a	LFO	3		3+3	LFOSw3		
Closed	32b	RFI-SICh	3					

International Dance - Set Pattern Man

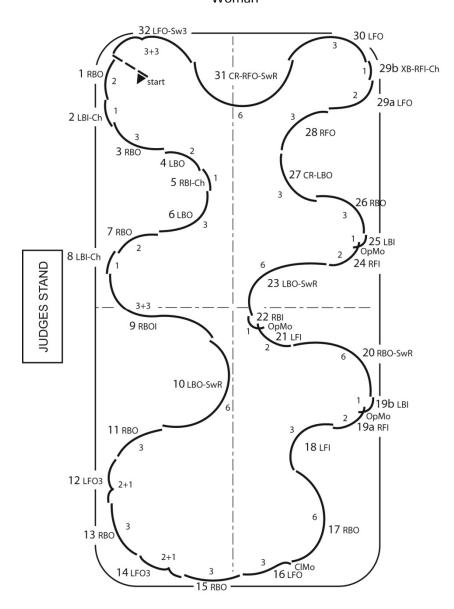


Music - Waltz 3/4

Tempo - 58 measures of 3 beats per minute

- 174 beats per minute

International Dance - Set Pattern Woman



Music

- Waltz 3/4

Tempo

- 58 measures of 3 beats per minute
- 174 beats per minute

3666 BLUES

(SENIOR SILVER DANCE TEST)

Music - Blues 4/4

Tempo - 22 measures of 4 beats per minute

- 88 beats per minute

Pattern - Optional

Duration - The time required to skate 3 sequences is 1:14 min.

The Blues should be skated with strong edges and deep knee action to achieve the desired expression. The man begins the dance with a forward cross roll, the woman with a back cross roll moving from partial outside to closed hold. The woman crosses in front on *step 2* while her partner skates a progressive.

The man's cross rolled three turn on *step 4* should be skated towards the side barrier. During this turn the woman skates a cross roll and a cross step - the first behind and the second in front. *Step 4* commences in outside hold and finishes in open hold. *Step 5* is a strong 4 beat backward outside edge for both partners with the free leg extended in front and brought back to the skating foot just before they step forward for *step 6*. It should be noted that this step commences on the third beat of the measure. *Step 7* is a deep cross roll on which the free leg swings forward then returns besides the skating foot for the next step. *Steps 8* to *11* form a double progressive sequence with an unusual timing: the first and the last steps are 2 beats each, the others are 1 beat in duration -the "Promenade" section. Knee action and an extended free leg are used to accentuate the timing on *step 8*.

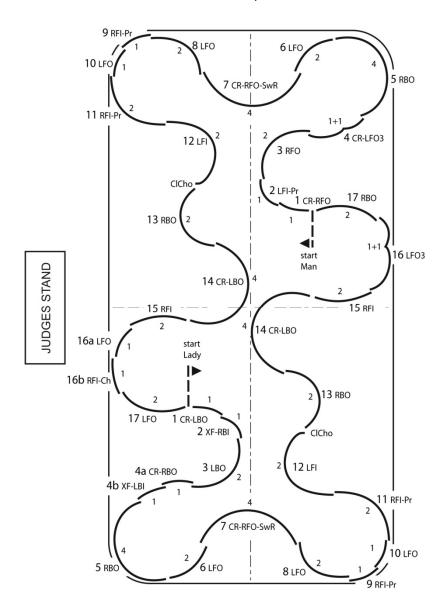
Steps 12 and 13 form a closed choctaw and both edges should have the same curvature. The free leg should be held back and brought to the heel of the skating foot just in time for the turn. The choctaw is turned neatly with the new skating foot taking the ice directly under the centre of gravity. Step 14 is a backward cross roll for both partners. The pattern may retrogress at step 15. Steps 15 to 17 form one lobe with three steps for the woman and four for the man. During the woman's three turn, the man skates a chassé and the partners move into closed hold for the last step of the dance. The pattern may retrogress here.

Inventors - Robert Dench and Lesley Turner First Performance - London, Streatham Ice Rink, 1934

3666 BLUES

Hold	Step No.	Man's Step	Number of Beats of Music		Woman's	
5		00.050			Step	
Partial	1	CR-RFO		1		CR-LBO
Outside						
Closed	2	LFI-Pr		1		XF-RBI
	3	RFO		2		LBO
Outside	4a	CR-LFO3	1+1		1	CR-RBO
Open	4b				1	XF-LBI
	5	RBO		4		RBO
	6	LFO		2		LFO
	7	CR-RFO-		4		CR-RFO-SwR
		SwR				
	8	LFO		2		LFO
	9	RFI-Pr		1		RFI-Pr
	10	LFO		1		LFO
	11	RFI-Pr		2		RFI-Pr
	12	LFI		2		LFI
		ClCho				CICho
	13	RBO		2		RBO
	14	CR-LBO		4		CR-LBO
	15	RFI		2		RFI
	16a	LFO	1		1+1	LFO3
Closed	16b	RFI-Ch	1			
	17	LFO		2		RBO

3666 BLUESInternational Dance - Optional Pattern



Music - Blues 4/4

Tempo - 22 measures of 4 beats per minute

- 88 beats per minute

3667 KILIAN

(SENIOR SILVER DANCE TEST)

Music - March 2/4 and 4/4

Tempo - 58 measures of 2 beats per minute

- 29 measures of 4 beats per minute

- 116 beats per minute

Pattern - Optional

Duration - The time required to skate 6 sequences is 50 sec.

The Kilian is a test of close and accurate footwork, unison of rotation and control. Upright posture is required throughout. The dance follows a counter-clockwise elliptical pattern but the start and succeeding steps may be located anywhere around the circle. Once established, however, no shift of pattern is acceptable on subsequent sequences. The clockwise rotation must be controlled.

The partners skate close together in Kilian hold throughout and particular care should be taken to avoid any separation and coming together of the partners. The man's right hand should clasp the woman's right hand and keep it firmly pressed on her right hip to avoid separation. The man's left hand should clasp the woman's left hand so that her left arm is firmly extended across his body. There are 14 steps done to 16 beats of music - *steps 3* and 4 are the only 2 beat steps. All others are one beat steps. *Steps 1* to 3 form a progressive sequence and care must be taken not to anticipate *step 4* by changing the body weight too early on *step 3*. *Steps 3* and 4 both must be strong outside edges that are not changed or flattened. Correct lean on these edges is essential to the expression of the dance.

Steps 5 to 7 form another progressive sequence and again the body weight must follow the curvature of the lobe. At the start of step 8 the body weight shifts toward the outside of the circle and a strong checking action from the shoulders is required to maintain this lean through step 9. Step 8 is commenced with a cross roll, while step 9 is tightly crossed behind. Both these steps require a strong knee action.

Steps 9 and 10 constitute a crossed in front open choctaw. The right free foot must be placed on the ice slightly in front of the skating foot, with both knees well turned out in a momentary open position. A strong checking action from the shoulders and hips is necessary at the start of step 10 to counteract the turning movement. The left foot leaves the ice and at step 11 crosses behind the skating foot to a LBI edge.

Step 12 is taken with the feet passing close together but step 13 is crossed in front. Correct clockwise shoulder rotation for both partners on steps 12 and 13 facilitates close stepping. Step 14 should be stepped close to the heel of the skating foot and not stepped wide or ahead. Care must be taken not to prolong this edge. A well bent knee and upright posture are required on step 14.

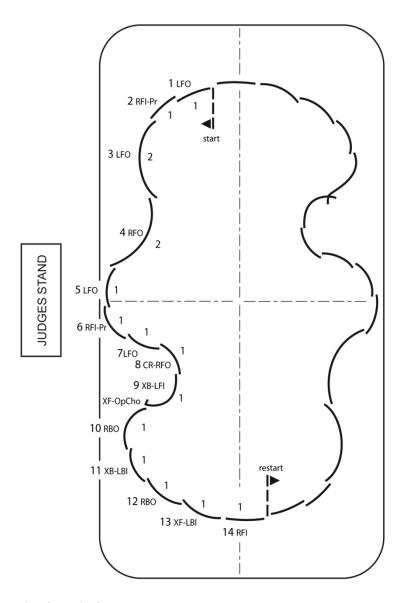
Inventor - Karl Schreiter

First Performance - Vienna, Engelmann Ice Rink, 1909

3667 KILIANBoth partners skate the same steps.

Hold	Step no.	Step (same for both)	Number of Beats of Music
Kilian	1	LFO	1
	2	RFI-Pr	1
	3	LFO	2
	4	RFO	2
	5	LFO	1
	6	RFI-Pr	1
	7	LFO	1
	8	CR-RFO	1
	9	XB-LFI	1
		XF-OpCho	
	10	RBO	1
	11	XB-LBI	1
	12	RBO	1
	13	XF-LBI	1
	14	RFI	1

3667 KILIANInternational Dance - Optional Pattern
Both partners skate the same steps.



Music Tempo

- March 2/4 and 4/4
- o 58 measures of 2 beats per minute
 - 29 measures of 4 beats per minute
 - 116 beats per minute

3679 CHA CHA CONGELADO

(SENIOR SILVER DANCE TEST)

Music –Cha Cha 4/4

Tempo –29 measures of 4 beats per minute

-116 beats per minute

Pattern –Optional

Duration —The time required to skate 2 sequences is 1:07 min.

This dance is designed to introduce dancers to a Latin American rhythm at an early stage of development and help them to appreciate rhythm not only with their feet, but also with their bodies. The steps are structured in places so as to portray the feeling of "1, 2 cha-cha-cha". Individual interpretation by couples to add Cha Cha character is permitted provided that integrity of steps, free leg positions and dance holds are maintained. Retrogressions on pattern transitions are permitted.

Steps 1 and 2 are skated on a lobe towards, then away from the barrier. Steps 3 and 4 are slip steps. The man skates three slip steps (steps 3, 4 and 5) of ½ beat each but on the last one the man remains on his left foot for another ½ count and the right foot is lifted. The woman skates three slip steps also but as she completes her third slip (step 5a) she crosses the left foot behind on the second ½ count for step 5b. There is a tendency for ladies to omit step 5b due to the difficulty of the weight transfer onto the step. Credit should be given by the judges to those ladies who can perform it properly. Steps 1–5 are skated in outside hold and give the timing of a "1, 2 cha-cha-cha". On step 6 the dancers change to hand-in-hand hold (woman's right hand in the man's left, woman's left hand in the man's right) to skate a series of cross in front touch down steps*. On step 7, the man changes sides to the right of the woman's tracing as he turns his rocker and she does her three turn. After they make their turns on step 8, the woman is on the left of the man's tracing, switching to his right side after step 9.

On *step 10* the partners assume closed hold and on *step 11*, both partners extend the free leg to the back on the third beat (musical count 1). On *step 14*, the woman releases her left hand from the open hold and passes under the man's left arm as she does the mohawk.

On *step 23*, the woman places her left hand in the man's right hand. *Step 24* is a swing closed mohawk for both dancers, but in opposite directions so that they turn their back towards each other releasing hands. On *step 25* the woman places her right hand in the man's left. Note that *step 25* is a cross in front for both (XF-RBI for the man; XF –LBO for the woman).

Steps 27 to 36a are skated in Kilian hold and steps 27–36 are the same for both partners. They skate a series of touch down steps* in Kilian hold (steps 27 –29.) Leading to the conclusion of the dance is an extremely deep left forward inside edge for both. It is permitted to retrogress on the pattern as long as this is reflected in a degree of control. The woman then executes an open mohawk (her steps 37a and 37b) to be in position to restart the dance.

Note: Steps 6-9 and 27-29 should be skated with a brief but decisive weight transfer (touchdown) to the other foot on the "and" between counts returning to the original edges.

Inventors – Bernard Ford, Kelly Johnson, Laurie Palmer and Steven Belanger

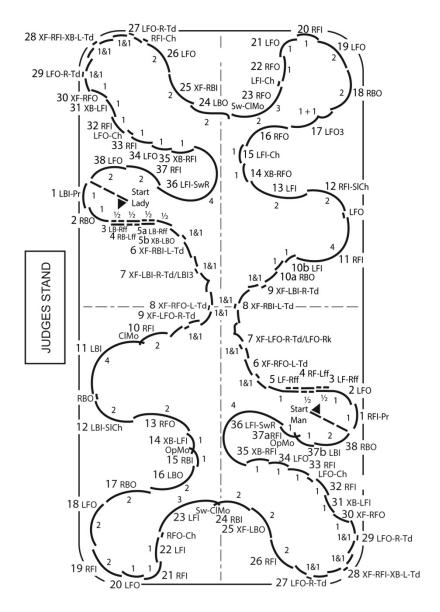
First Performance – Richmond Hill, Ontario, 1989

3679 CHA CHA CONGELADO

Hold	Step No.	Man's Step	Numbe	er of Beats (Woman's Step	
Outside	1	RFI-Pr		1		LBI-Pr
	2	LFO		1		RBO
	3	LF-Rff Slip Step		1/2		LB-Rff Slip Step
	4	RF-Lff Slip Step		1/2		RB-Lff Slip Step
	5a	LF-Rff Slip Step	1		1/2	LB-Rff Slip Step
	5b	(R foot lifted			1/2	XB-LBO (R foot
		forward at end				lifted forward at
		of step)				end of step)
Both hand-	6	XF-RFO with L-		1 & 1		XF-RBI with L-Td
in-hand		Td				
	7	XF-LFO with R-		1 & 1		XF-LBI/ R-Td
		Td				
		LFO-Rk		"and"		/LBI3
	8	XF-RBI with L-		1 & 1		XF-RFO with L-
		Td				Td
	9	XF-LBI with R-		1 & 1		XF-LFO with R-
		Td				Td
Closed	10a	RBO	1		2	RFI
	10b	LFI	1			CIMo
	11	RFI		4		LBI
		LFO		"and"		RBO
	12	RFI-SICh		2		LBI-SICh
Open	13	LFI		2		RFO
	14	XB-RFO		1		XB-LFI
						ОрМо
	15	LFI-Ch		1		RBI
Closed	16	RFO		2		LBO
	17	LFO3	1+1		2	RBO
	18	RBO		2		LFO
Open	19	LFO		2		RFI
	20	RFI		1		LFO
	21	LFO		1		RFI
One hand-	22	RFO		1		LFI
		LFI-Ch		"and"		RFO-Ch
in-hand	23	RFO	3		LFI	
		Sw-CIMo	mus	ical count 4	- 1- 2	Sw-CIMo
	24	LBO		2		RBI
	25	XF-RBI		2		XF-LBO
Kilian	26	LFO	2		2	RFI
		RFI-Ch	"and"			

Cha Cha Congelato Continued								
Hold	Hold	Man's Step	Numbe	er of Beats of Music		Woman's Step		
	27	LFO with R-Td		1 & 1		LFO with R-Td		
	28	XF-RFI with XB-		1 & 1		XF-RFI with XB-L		
		L-Td				-Td		
	29	LFO with R- Td		1 & 1		LFO with R -Td		
	30	XF-RFO		1		XF-RFO		
	31	XB-LFI		1		XB-LFI		
	32	RFI		1		RFI		
		LFO-Ch		"and"		LFO-Ch		
	33	RFI		1		RFI		
	34	LFO		1		LFO		
	35	XB-RFI		1		XB-RFI		
	36	LFI SwR		4		LFI SwR		
	37a	RFI	2		1	RFI		
						ОрМо		
Open	37b				1	LBI		
	38	LFO		2		RBO		

3679 CHA CHA CONGELADO



Music –Cha Cha 4/4

Tempo –29 measures of 4 beats per minute

-116 beats per minute